# EFFECT OF SULFATE AND NITRATE ANIONS ON THE CO<sub>2</sub> ABSORPTION PERFORMANCE OF AQUEOUS AMINE SOLUTIONS

F. Tzirakis<sup>1,2,\*</sup>, A. Papadopoulos<sup>1</sup>, P. Seferlis<sup>3,1</sup>, I. Tsivintzelis<sup>2</sup>

<sup>1</sup>Chemical Process and Energy Resources Institute, Centre for Research and Technology-Hellas, Thermi, 57001 Thessaloniki, Greece

<sup>2</sup>Department of Chemical Engineering, Aristotle University of Thessaloniki, 54124, Greece <sup>3</sup>Department of Mechanical Engineering, Aristotle University of Thessaloniki, 54124, Greece (\* tzirakis@certh.gr)

#### ABSTRACT

Solvent-based CO<sub>2</sub> capture is very important for the mitigation of greenhouse gases. The presence of SO<sub>x</sub> and NO<sub>x</sub> is observed in several types of CO<sub>2</sub>-containing, industrial flue gases, where even small concentrations can cause changes in the performance of the solvent. The effects of SO<sub>x</sub> and NO<sub>x</sub> on monoethanolamine (MEA) and phase change solvents have been investigated to a limited extent, but no systematic study has been reported regarding their impact on the CO<sub>2</sub> solubility under different temperature and pressure conditions. The effect of SO<sub>4</sub><sup>-2</sup> and NO<sub>3</sub><sup>-</sup> in the CO<sub>2</sub> loading of aqueous MEA or of the aqueous phase-change solvent *N*-cyclohexyl-1,3-propanediamine (CHAP) – *N*,*N*-dimethylcyclohexylamine (DMCA) is investigated. The CO<sub>2</sub> solubility in 30.0% wt. aqueous MEA solutions containing 2.9% wt. H<sub>2</sub>SO<sub>4</sub>, as a source of SO<sub>4</sub><sup>-2</sup>, and, in a subsequent experimental run, 1.8% wt. HNO<sub>3</sub>, as a source of NO<sub>3</sub><sup>-</sup>, is experimentally measured using a pressure decay method at 313, 333 and 353 K and 5-1000 kPa. Furthermore, the CO<sub>2</sub> solubility in 43.1% wt. aqueous DMCA+CHAP (3:1 mole ratio) solution containing 2.1% wt. H<sub>2</sub>SO<sub>4</sub> is experimentally measured using a chemical analysis method at 313, 333 and 363 K and 10-100 kPa. For both solvent solutions, it was revealed that the addition of H<sub>2</sub>SO<sub>4</sub> and/or HNO<sub>3</sub> does not alter the type of phase behavior (vapor-liquid or vapor-liquid equilibrium), but substantially decreases the CO<sub>2</sub> solubility.

# **KEYWORDS:** CO<sub>2</sub> capture, sulfate and nitrate anions, MEA, DMCA, CO<sub>2</sub> solubility

# INTRODUCTION

In a flue gas of a typical power plant the SO<sub>2</sub> content ranges between 500-3000 ppmv<sup>[1,2]</sup>. In general, wet SO<sub>2</sub> scrubbers are capable of removing 80–95% of the SO<sub>2</sub>, while deep desulfurization (>99% purity) can have detrimental effects on the absorption process economics<sup>[3]</sup>. The maximum SO<sub>2</sub> levels that can be tolerated are 10 ppmv at the inlet of the monoethanolamine (MEA)-based CO<sub>2</sub> absorber<sup>[4]</sup>. Higher levels can create process problems, including foaming, corrosion, fouling, plugging, and solvent loss.

In the investigations that are reviewed below, quite often SO<sub>2</sub> is used in its gaseous form to perform the relevant experiments. When the SO<sub>2</sub> is absorbed in the aqueous phase, it produces HSO<sub>3</sub><sup>-</sup> ions and this is often emulated using directly Na<sub>2</sub>SO<sub>3</sub> solutions<sup>[5]</sup>, instead of using the gaseous SO<sub>2</sub> which is much more difficult to handle. However, under realistic conditions the flue gases contain also O<sub>2</sub> and the liquid phase contains Fe cations due to corrosion. The produced HSO<sub>3</sub><sup>-</sup> ions react with O<sub>2</sub> in a reaction that is catalyzed by Fe cations to produce SO<sub>4</sub><sup>-2</sup> dissolved together with H<sup>+</sup> ions, i.e., the product of the dissolution of H<sub>2</sub>SO<sub>4</sub><sup>[6]</sup>. The presence of the SO<sub>4</sub><sup>-2</sup> ions is therefore unavoidable, hence it is important to investigate their effects on CO<sub>2</sub> capture systems as they represent part of a realistic liquid-phase composition in the absorber and desorber, instead of only having HSO<sub>3</sub><sup>-</sup> ions.

Lepaumier et al.<sup>[7]</sup> have shown that amine degradation in  $CO_2$  capture process is a very slow phenomenon and the high  $CO_2$  pressure increases degradation rates without changing the reaction mechanisms. Supap et al.<sup>[8]</sup> have used experimental conditions which surpass the extremes normally encountered in a typical  $CO_2$  capture process in a coal fired power plant. MEA concentration,  $O_2$  concentration, SO<sub>2</sub> concentration, CO<sub>2</sub> concentration and degradation temperature were, respectively, in the range of  $3 - 7 \text{ kmol/m}^3$ , 6 - 100%, 0 - 196 ppm, 0 - 0.52 loading, and 393K. In order to counter the detrimental amine effects of SO<sub>2</sub> and O<sub>2</sub>, inhibitors were used. The blend of Na<sub>2</sub>SO<sub>3</sub>-KNaC<sub>4</sub>H<sub>4</sub>O<sub>6</sub>.4H<sub>2</sub>O was the most effective inhibitor in CO<sub>2</sub> loaded or unloaded solutions.

Gao et al.<sup>[9]</sup> tested in a pilot plant the corrosion behavior of a blended amine absorbent specified by Toshiba using 200 ppm and 300 ppm SO<sub>2</sub>. The results indicated that SO<sub>2</sub> is accumulated gradually in the solvent, and the SO<sub>2</sub> removal efficiency reaches almost 100%. The CO<sub>2</sub> removal efficiency gradually decreases as circulating time goes by, due to amine concentration decrease. Beyad et al.<sup>[10]</sup> showed that equilibrium and kinetic effects of accumulated SO<sub>2</sub> is negligible for low SO<sub>2</sub> concentration (0.3 M). If the concentration increases further, both equilibrium and kinetics cause a decrease of the cyclic capacity by 40% and a reduction of the CO<sub>2</sub> transformation kinetics by a factor of 2.

Bello and Idem<sup>[11]</sup> proposed many pathways for MEA oxidation. In loaded solutions, O<sub>2</sub> is produced as a degradation product, which implies that, on an oxidative degradation environment, oxygen could still be created. In addition, the oxidation of MEA solution increases upon loading. In continuation of their research, Uyanga and Idem<sup>[12]</sup> studied the effect of SO<sub>2</sub> in MEA loaded and unloaded solutions. They concluded that an increase in the concentrations of SO<sub>2</sub> and O<sub>2</sub> in the gas phase and monoethanolamine (MEA) in the liquid phase resulted in an increase in MEA degradation, whereas an increase in CO<sub>2</sub> loading in the liquid phase produced an inhibition effect to MEA degradation.

Voice and Rochelle<sup>[13]</sup> showed that dissolved metals and temperature are the two most important factors for MEA oxidation. Contamination by Fe<sup>+3</sup> and Mn<sup>+</sup> from corrosion, fly ash, or other sources could cause up to a 3800% increase in the oxidation rate of MEA in the absorber. In addition, although higher loadings may benefit oxidation by decreasing the free MEA, they would increase thermal degradation<sup>[14]</sup>.

The above review indicates that the combined use of SO<sub>2</sub> and O<sub>2</sub> is not investigated often and the influence of SO<sub>4</sub><sup>-2</sup> is not elucidated sufficiently, despite its relevance to real capture systems operation. The lack of such ions is more pronounced in experiments that use pure SO<sub>2</sub> gaseous streams, where the absence of O<sub>2</sub> prohibits the appearance of SO<sub>4</sub>-<sup>2</sup>. It is also worth noting that most works pertain to MEA, but data are not presented systematically regarding the effects of SO<sub>4</sub><sup>-2</sup> in the loading of MEA, compared to the loading of MEA without the presence of this contaminant. Systematic measurements of such data are important in order to enable the parameterization of appropriate thermodynamic models that can be used in the design of such systems. While MEA is a conventional solvent that exhibits vapor-liquid equilibrium, another type of solvents called phase-change solvents has received significant attention in recent years<sup>[15]</sup>. The latter solvents exhibit liquid-liquid phase separation upon a change in processing conditions and then they revert back to their single liquid phase once the original conditions are restored. The CO<sub>2</sub>-rich phase of such a solvent includes a high concentration of the CO<sub>2</sub>-adduct with some water, while the CO<sub>2</sub>-lean phase comprises mainly amine and water and may be separated and returned to the absorber. This behavior enables significant energy and costs savings in the capture process, but it is quite complex and has not been investigated in the presence of either SO<sub>2</sub> or of its product SO<sub>4</sub><sup>-2</sup> in published literature. Recently, Papadopoulos et al.<sup>[16]</sup> developed the novel phase-change solvent N-cyclohexyl-1,3-propanediamine (CHAP)/N,N-dimethylcyclohexylamine (DMCA), with excellent equilibrium behavior as well as technoeconomic performance<sup>[17]</sup>. However, all investigations were based on ideal flue gases that did not consider contaminants such as SO<sub>4</sub><sup>-2</sup>.

In this work, we present systematic measurements of the vapor-liquid equilibrium behavior of MEA in the presence of  $SO_4^{-2}$  and we compare them with equilibrium data without this contaminant to highlight clearly its effects on the loading of MEA. We further present vapor-liquid-liquid equilibrium data for the novel phase-change solvent CHAP-DMCA in the presence of  $SO_4^{-2}$  and again compare its equilibrium behavior with data that do not include this contaminant. The presented data indicate

clear differences and are suitable for future direct use in the parameterization of predictive models that are of high relevance for scaling-up studies.

#### MATERIALS AND METHODS

The materials used in this work are shown in Table 1. They are used as received without further purification.

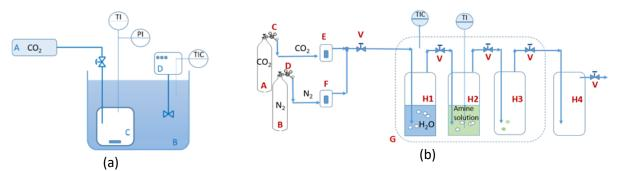
 Table 1. Chemicals used in this work

Product Name	Abbreviation	CAS-numbers	Purity	Supplier
Carbon dioxide	CO <sub>2</sub>	124-38-9	99.9 (vol%)	Air Liquide
Nitrogen	N <sub>2</sub>	7727-37-9	99.9 (vol%)	Air Liquide
Sulfuric acid	H <sub>2</sub> SO <sub>4</sub>	7664-93-9	99%	Merck
Nitric acid	HNO₃	7697-37-2	65% or 70% in water	Merck
N,N-dimethylcyclohexylamine	DMCA	98-94-2	99%	Sigma Aldrich
N-cyclohexyl-1,3-propanediamine	CHAP	3312-60-5	98%	ITC
Monoethanolamine	MEA	141-43-5	99%	Thermoscientific

#### **EXPERIMENTAL PROCEDURE**

The CO<sub>2</sub> solubility in aqueous MEA+H<sub>2</sub>SO<sub>4</sub>(+HNO<sub>3</sub>) solutions were measured using a pressure decay method and a relevant apparatus that is shown in Figure 1(a). The experimental procedure is described by Tzirakis et al.<sup>[23]</sup>. Briefly, the air is removed from the high pressure cell and, subsequently, a known amount of the aqueous solvent (around 25 g, maximum error ±0.002 g) is added. Then, 3-5 g of CO<sub>2</sub>, depending on the experiment, are added to the system. The added amount of CO<sub>2</sub> is estimated (maximum error ±0.002 g) by measuring the mass (accuracy of ±0.001 g) of a high pressure CO<sub>2</sub> containing flask, before and after the addition. The pressure and the temperature inside the equilibrium cell are continuously monitored, using a pressure transducer (WIKA A-10,  $\pm$  0.5%) and a Pt-100 (± 0.01 K) thermometer, respectively. It is assumed that equilibrium conditions are reached upon pressure stabilization for at least 1 h. Knowing the temperature and pressure conditions, as well as the volume of the vapor phase, the amount of the absorbed CO<sub>2</sub> is calculated using the mass balance equations<sup>[23]</sup>. The equilibrium high-pressure cell is immersed inside a water bath of constant temperature (with temperature fluctuations as of 0.1 K). The volume of the cell (152.2  $\pm$  1.6 cm<sup>3</sup> at 298.15 K) was estimated at various temperatures by measuring the pressure after the addition of known CO<sub>2</sub> amounts. In all experimental conditions, the needed CO<sub>2</sub> densities were obtained from NIST<sup>[24]</sup>. According to such experimental procedure, the total pressure of the system is measured. In order to estimate the partial pressure of CO<sub>2</sub>, the vapor pressure of the aqueous solution is subtracted from the total pressure. Since the investigated solutions are not volatile, such approximation, which is often used in similar studies<sup>[23,25]</sup>, results in an insignificant correction, especially at relatively high pressures. In all cases, the uncertainties in the reported values for the  $CO_2$ loading denote the maximum error, estimated through a propagation of errors analysis, knowing the uncertainties of all experimental measurements (i.e., weight of the materials, volume of the cell etc.)<sup>[23]</sup>.

The CO<sub>2</sub> solubility in aqueous DMCA+CHAP+H<sub>2</sub>SO<sub>4</sub> solutions was measured using a chemical analysis method. A simplified scheme of the experimental apparatus is presented in Figure 1(b). Pure CO<sub>2</sub> and mixtures of CO<sub>2</sub> and N<sub>2</sub> pass through a series of four gas wash bottles immersed in thermostatic water/oil bath. The first gas wash bottle contains de-ionized water in order to compensate vaporization losses. The second gas wash bottle is loaded with the aqueous amine solution. CO<sub>2</sub> partial pressures from 10 to 100 kPa were employed, over contact times of 2-5 hours, to ensure that equilibrium was achieved. When equilibrium is reached, samples of the one or two liquid phases are taken with a calibrated syringe for further analysis. Moreover, the compositions of the liquid phases in equilibrium (and consequently the CO<sub>2</sub> loading and the amine concentration) is ascertained by the barium chloride titration method and the total amine concentration by acid-base titration.

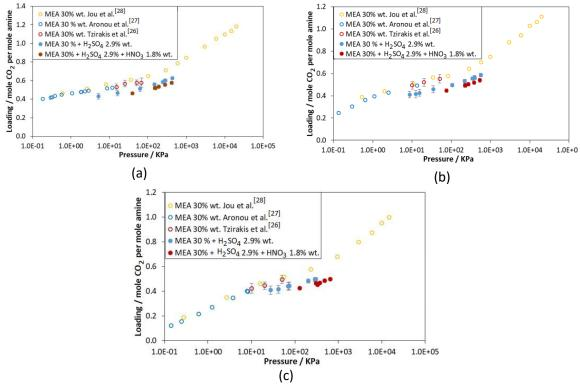


**Figure 1(a).** Experimental apparatus for Vapor-Liquid equilibrium (VLE) measurements consisting of a  $CO_2$  gas flask (A), water bath (B), equilibrium high-pressure cell (C), magnetically stirred and equipped with temperature and pressure sensors, and temperature controller (D)<sup>[23]</sup>, **(b)** A simplified scheme of the experimental apparatus of the chemical analysis method: A:  $CO_2$  tank, B: N<sub>2</sub> tank, C and D: Pressure Regulators, E:  $CO_2$  Mass flow controller, F: N<sub>2</sub> Mass flow controller, H: Gas wash bottles (250 cm<sup>3</sup>), G: Thermostatic bath, V: valves<sup>[15]</sup>

# RESULTS

#### CO<sub>2</sub> SOLUBILITY IN AQUEOUS MEA in solutions with H<sub>2</sub>SO<sub>4</sub> and HNO<sub>3</sub>

The experimental results in terms of loading, expressed as mole of  $CO_2$  per mole of MEA, are presented in Figures 2(a,b,c).

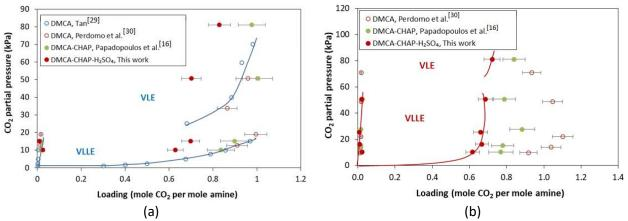


**Figure 2 (a).**  $CO_2$  loading of neat MEA (30% wt., red open circles from Tzirakis et al.<sup>[26]</sup>, blue open circles from Aronou et al.<sup>[27]</sup> and yellow open circles from Jou et al.<sup>[28]</sup>), MEA+H<sub>2</sub>SO<sub>4</sub> (30.0 + 2.9% wt., blue solid circles) and MEA+H<sub>2</sub>SO<sub>4</sub>+HNO<sub>3</sub> (30.0 + 2.9% + 1.8% wt., red solid circles) aqueous solutions, at 313 K, **(b).**  $CO_2$  loading of neat MEA (30% wt., red open circles from Tzirakis et al.<sup>[26]</sup>, blue open circles from Aronou et al.<sup>[27]</sup> and yellow open circles from Jou et al.<sup>[28]</sup>), MEA+H<sub>2</sub>SO<sub>4</sub> (30.0 + 2.9% wt., blue solid circles) and MEA+H<sub>2</sub>SO<sub>4</sub>+HNO<sub>3</sub> (30.0 + 2.9% + 1.8% wt., red solid circles) aqueous solutions, at 333 K, **(c).**  $CO_2$  loading of neat MEA (30% wt., red open circles from Tzirakis et al.<sup>[26]</sup>, blue open circles from Aronou et al.<sup>[27]</sup> and yellow open circles from Jou et al.<sup>[28]</sup>), MEA+H<sub>2</sub>SO<sub>4</sub> (30.0 + 2.9% wt., blue solid circles) aqueous solutions, at 333 K, **(c).**  $CO_2$  loading of neat MEA (30% wt., red open circles from Tzirakis et al.<sup>[26]</sup>, blue open circles from Aronou et al.<sup>[27]</sup> and yellow open circles from Jou et al.<sup>[28]</sup>), MEA+H<sub>2</sub>SO<sub>4</sub> (30.0 + 2.9% wt., blue solid circles) and MEA+H<sub>2</sub>SO<sub>4</sub>+HNO<sub>3</sub> (30.0 + 2.9% + 1.8% wt., red solid circles) aqueous solutions, at 333 K, **(c).**  $CO_2$  loading of neat MEA (30% wt., red open circles from Tzirakis et al.<sup>[26]</sup>, blue open circles from Aronou et al.<sup>[27]</sup> and yellow open circles from Jou et al.<sup>[28]</sup>), MEA+H<sub>2</sub>SO<sub>4</sub> (30.0 + 2.9% wt., blue solid circles) and MEA+H<sub>2</sub>SO<sub>4</sub>+HNO<sub>3</sub> (30.0 + 2.9% + 1.8% wt., red solid circles) aqueous solutions, at 353 K.

The comparison of the new experimental data with that of neat MEA aqueous solutions reveals a significant decrease in CO<sub>2</sub> loading. For example, around 10-30 kPa of CO<sub>2</sub> partial pressure, a reduction of the CO<sub>2</sub> loading around 16% and 18% is observed at 313 and 333 K, respectively. Thus, the deterioration of solvent properties seems to increase with increasing temperature. However, it should be mentioned that the concentration of the added H<sub>2</sub>SO<sub>4</sub> is high, higher than the expected concentration due to the dissolution of SO<sub>2</sub> in the liquid solvent and its subsequent transformation to sulfate anions in the presence of the O<sub>2</sub> that remains in the flue gas and Fe<sup>+3</sup> acting as a catalyst. Thus, the used H<sub>2</sub>SO<sub>4</sub> concentration simulates the accumulation of SO<sub>4</sub><sup>-2</sup> inside an aged solvent. In addition, the existence in the solution of cations H<sup>+</sup> and anions NO<sub>3</sub><sup>-</sup> from the addition of HNO<sub>3</sub> which simulates the dissolution and oxidation of nitrogen, leads to the binding of more amine according to reaction. This causes the even further decrease of CO<sub>2</sub> solubility.

# CO2 SOLUBILITY IN AQUEOUS DMCA+CHAP+H2SO4 SOLUTIONS

The experimental results in terms of loading, expressed as mole of  $CO_2$  per mole of amine (DMCA+CHAP), are presented in Figures 3(a,b). It is observed that at low  $CO_2$  partial pressures, the system presents Vapor-Liquid-Liquid equilibrium (VLLE) behavior, similarly to the DMCA or the DMCA-CHAP aqueous solutions. In more detail, at 313 K and 333 K, the system presents VLLE behavior for  $CO_2$  partial pressures lower than approximately 25 kPa and 65 kPa, respectively, while it presents VLE behavior at higher  $CO_2$  partial pressures.



**Figure 3 (a).** CO<sub>2</sub> loading of DMCA (3M) blue open circles from Tan<sup>[29]</sup>, DMCA (3M) red open circles from Perdomo et al.<sup>[30]</sup>, DMCA+CHAP (43% wt., 3:1 mol ratio) green solid circles from Papadopoulos et al.<sup>[16]</sup> and DMCA+CHAP+H<sub>2</sub>SO<sub>4</sub> (43.1 + 2.1% wt., 3:1 mol ratio, red solid circles) aqueous solutions from this work, at 313 K, **(b).** CO<sub>2</sub> loading of DMCA (3M) red open circles from Perdomo et al.<sup>[30]</sup>, DMCA+CHAP (43% wt., 3:1 mol ratio) green solid circles) aqueous solutions from this work, at mol ratio) green solid circles from Papadopoulos et al.<sup>[16]</sup> and DMCA+CHAP+H<sub>2</sub>SO<sub>4</sub> (43.1 + 2.1% wt., 3:1 mol ratio, red solid circles) aqueous solutions from this work, at 313 K, **(b).** CO<sub>2</sub> loading of DMCA (3M) red open circles from Perdomo et al.<sup>[30]</sup>, DMCA+CHAP (43% wt., 3:1 mol ratio) green solid circles from Papadopoulos et al.<sup>[16]</sup> and DMCA+CHAP+H<sub>2</sub>SO<sub>4</sub> (43.1 + 2.1% wt., 3:1 mol ratio, red solid circles) aqueous solutions from this work, at 333 K.

# CONCLUSIONS

MEA in the regeneration column is not fully regenerated due to irreversible degradation of MEA when O<sub>2</sub>, NO<sub>2</sub>, and SO<sub>x</sub> are present, which leads to various operational problems such as foaming, fouling, increased viscosity, and formation of heat-stable salts in the absorber that may not be regenerated. To examine further the detrimental acid effects on CO<sub>2</sub> capture, new experimental CO<sub>2</sub> solubility data were measured using MEA and DMCA+CHAP in conjunction with H<sub>2</sub>SO<sub>4</sub> and HNO<sub>3</sub>. It was revealed that the addition of H<sub>2</sub>SO<sub>4</sub> does not alter the number of phases in equilibrium and, consequently, the CO<sub>2</sub> – aqueous MEA systems present VLE, while the CO<sub>2</sub> – aqueous DMCA/CHAP systems present VLLE at low CO<sub>2</sub> partial pressures. However, in both cases the addition of H<sub>2</sub>SO<sub>4</sub> and HNO<sub>3</sub> considerably decreases CO<sub>2</sub> solubility in the aqueous liquid phases.

#### ACKNOLEDGEMENTS

This research has been financed by the European Union and Greek National Funds through the Operational Program Competitiveness, Entrepreneurship and Innovation, under the call Research – Create – Innovate, Project T2E $\Delta$ K-01911.

#### REFERENCES

- [1] Rao AB, Rubin EA. (2002). Env. Sci. Techn., 36, 4467-4475.
- [2] Wark K, Warner CF, Davis WT. (1998). 3rd ed.; Addison-Wesley Longman: Menlo Park, CA.
- [3] Srivastava RK, Jozewicz W. (2001). J. Air Waste Manage. Assoc, 51, 1676-1688.
- [4] Lee JY, Keener TC, Yang YJ. (2009). J. Air Waste Manage. Assoc., 59, 725-732.
- [5] Zhou S, Wang S, Sun C, Chen C. (2013). Energy Procedia, 37, 896 904.
- [6] Oesch S. (1996). Mater. Corros., 47, 505-510.
- [7] Lepaumier H, Picq D, Carrette PL. (2009). Ind. Eng. Chem. Res., 48, 9061–9067.
- [8] Supap T, Idem R, Tontiwachwuthikul P, Saiwan C. (2011). Energy Procedia, 4, 583-590.
- [9] Gao J, Wang S, Zhao B, Qi G, Chen C. (2011). Energy Fuels, 25, 5802–5809.
- [10] Beyad Y, Burns R, Puxty G, Maeder M. (2013). Energy Procedia, 37, 1262-1266.
- [11] Bello A, Idem RO. (2005) Ind. Eng. Chem. Res. 44, 4, 945–969.
- [12] Uyanga IJ, Idem R. (2007). Ind. Eng. Chem. Res., 46, 2558–2566.
- [13] Voice AK, Rochelle GT. (2013). Int. J. Greenh. Gas Control, 12, 472-477.
- [14] Davis JD. (2009). PhD Thesis, The University of Texas at Austin
- [15] Papadopoulos AI, Tzirakis F, Tsivintzelis I, Seferlis P. (2019). Ind. Eng. Chem. Res. 58, 5088–5111.
- [16] Papadopoulos AI, Perdomo FA, Tzirakis F, Shavalieva G, Tsivintzelis I, Kazepidis P, Nessi E, Papadokonstantakis S, Seferlis P, Galindo A, Jackson G. (2021). *Chem. Eng. J.*, 420, 127624.
- [17] Kazepidis P, Papadopoulos AI, Tzirakis F, Seferlis P. (2021). Chem. Eng. Res. Des., 175, 209-222.
- [18] Lv Y, Yu X, Tu ST, Yan J, Dahlquist E. (2012). App. Energy, 97, 283-288.
- [19] Hikita H, Asai S, Tsji T. (1977). AlChE J., 23, 538-544.
- [20] Dermota TE, Hydutsky DP, Bianco NJ, Castleman AW. (2005). J. Phys. Chem. A, 109, 8254–8258.
- [21] Moin ST, Lim LHV, Hofer TS, Randolf BR, Rode BM. (2011). Inorg. Chem., 50, 3379–3386.
- [22] Calvert JG, Lazrus A, Kok GL, Heikes BG, Walega JG, Lind J, Cantrell CA. (1985). Nature, 317, 27-35.
- [23] Tzirakis F, Tsivintzelis I, Papadopoulos AI, Seferlis P. (2021). Chem. Thermodyn. Therm. Anal., 3-4, 100017.
- [24] Arshad MW, Svendsen HF, Fosbøl PL, Von Solms N, Thomsen K. (2014). J. Chem. Eng. Data, 59 764-774.
- [25] National Institute of Standards and Technology (NIST), <<u>http://webbook.nist.gov/chemistry/></u> acc. 03.01.2024.
- [26] Tzirakis F, Tsivintzelis I, Papadopoulos AI, Seferlis, P. (2019). Chem. Eng. Sci., 199, 20-27.
- [27] Aronu UE, Hessen ET, Haug-Warberg T, Hoff KA, Svendsen HF. (2011). Chem, Eng. Sci., 66, 6393–6406.
- [28] Jou FY, Mather AE, Otto FD. (1995). Can. J. Chem. Eng., 73, 140-147.
- [29] Tan Y.H., 2010, PhD Thesis, TU Dortmund.
- [30] Perdomo FA, Khalit SH, Graham EJ, Tzirakis F, Papadopoulos AI, Tsivintzelis I, Seferlis P, Adjiman CS, Jackson G, Galindo A. (2023). *Fluid Phase Equilib.* 566, 113635.